

CRUSHPROOF® TUBING EXHAUST HOSES

Crushproof® Tubing Company has been leading the exhaust hose industry through innovative design and on-going development since 1949. We have the most complete and affordable line of exhaust service products available.

- · Can be crushed by a vehicle and will return to original shape (non-wire versions).
- Use for temperatures up to 600°F with proper system in place.
- · Best value. Costs far less than alternatives and easier to install.
- Our threaded adapters can be quickly screwed onto or into the tubing.
- Join hoses together without the need of a separate splice (FlareLok only)

FLARELOK® HOSE

FLT2002" ID X 11' LENGTHFLT2502.5" ID X 11' LENGTHFLT3003" ID X 11' LENGTHFLT4004" ID X 11' LENGTH



FLARELOK®

ACT HOSE

 ACT400
 4" ID X 11' LENGTH

 ACT400W11
 4" ID X 11' WITH WIRE

 ACT500
 5" ID X 11' WITH WIRE

 ACT600
 6" ID X 11' WITH WIRE

 ACT600W11
 6" ID X 11' WITH WIRE

*add suffix W11 for 11' of wire or W30 for 30" of wire



ACT (shown with wire)

ACT 20'

20 FOOT OPTIONS

40-20 4" ID X 20' LENGTH 5" ID X 20' LENGTH

*standard Crushproof accessories will fit this style if they screw inside the hose.

G CRUSHPROOF TUBING COMPANY

Phone: 800-654-6858 or 419-293-2111

Fax: 419-293-2609

Email: contact49@crushproof.com

Location: 100 North Street McComb, Ohio 45858

crushproof.com

OR





M.O.D.O.R. HOSE

Crushproof®'s MODOR (Multipurpose Overhead Drop Or Reel) series hose combines the best of both worlds for overhead drop systems or reel applications. The first 20' is a lightweight, reinforced hose and the last 5' is our 100% rubber hose with an included adapter. This design lets our rubber blend take the brunt of the heat and prevents damage in the most commonly run-over section of an overhead hose.

Stock sizes are 4", 5", and 6" ID x 25' length, and Custom ID's and lengths are also available. MODOR hoses are rated to $570^{\circ}F$ when used with a fan assisted system.

MATERIALS

20' Lightweight Section:

Hose Wall: unique high temperature film. External Helix: 4" hose uses crush-resistant plastic helix. 5" & 6" hoses use galvanized steel with a plastic abrasion protection layer. 5' Rubber Section:

Solid, crush-proof EPDM construction.



Part No.	I.D.	Length	Bend Radius	Weight	Adapter	Negative (in. w.c.)
MODOR-4	4"	25'	4.0"	25 lbs	F700	72
MODOR-5	5"	25'	3.0"	29 lbs	DSR600	20
MODOR-6	6"	25'	3.6"	33 lbs	DSR8600	14

LIGHTWEIGHT HOSE



ADAPTER



RUBBER HOSE



G CRUSHPROOF TUBING COMPANY

Phone: 800-654-6858 or 419-293-2111

Fax: 419-293-2609

Email: contact49@crushproof.com

Location: 100 North Street McComb, Ohio 45858

crushproof.com

OF





LIGHTSCOPE 643

Extends from 7' to 16'9" and is only 19 lbs!

The LS643 is an out-of-the-box solution for your basic overhead system needs. It works on all gas vehicles because you can change out the stock RA300 adapter (included) for any of our other 3" threading adapters or for a Y assembly in dual exhaust applications. It comes fully assembled and installs in minutes to a 5" duct. Use a quality reducer adapter if you have a different size.

There are hooks on the adapter that allow it to be stored as each of the three lengths of hose collapse into each other. The hooks rest inside holes on the metal flange at the base of the 6" diameter section.

A) Duct connector designed for a 5" "T" or stub. Extend "T" or stub to increase length of unit.

B) 6" I.D. X 5' 6" high-temp fabric and wire hose.

C) 4 1/2" I.D. x 5' 6" Crushproof® 600°F Garage Exhaust Hose.

D) 3" I.D. x 5' 6" Crushproof® 600°F Garage Exhaust Hose.

E) RA300 Universal Adapter. Comes with three locking snaps that allow unit to be shut off. Will not damage any vehicle and is 100% Crushproof®.

F) Hooks above RA300 hold unit up through holes in a metal ring at the base of the 6" section.

D

LIGHTWEIGHT HOSE



RA300 ADAPTER



RUBBER HOSE



G CRUSHPROOF TUBING COMPANY

Phone: 800-654-6858 or 419-293-2111

Fax: 419-293-2609

Email: contact49@crushproof.com

Location: 100 North Street McComb, Ohio 45858

crushproof.com

OR





OVERHEAD HOSES

When a lighter weight or higher temperature hose is required in your application, choose one of our high-quality fabric and wire hoses. There are different options to fit any exhaust application from reels to rails to pulley systems. It is important to review these applications with us to make sure you get the right hose for the job. Not every hose will work in every application, and there are significant cost differences from hose to hose. Our goal is to help you find the best overall value. Here are some key features that our line offers:

- **ADAPTER OPTIONS**
- FLAME RETARDANT
- 650°F TO 2000°F
- HIGH TEMPERATURE
- **CUSTOM LENGTHS**
- **CUSTOM COLORS**
- REEL, RAIL, OR PULLEY





Wire Hose Adapter (left) and Installed on hose with DSR600 (right).

We can combine the Crushproof® rubber hose with any of our sub-700°F rated hoses so that our full suite of adapters and fittings are available, while other fabric and wire hoses leave you stuck with one generic adapter and no Y option. We can even convert your current hoses to a Crushproof® system with our Wire Hose Adapter (shown above) which installs quickly and easily.



CF SUPER



HT850





HT1200



CRUSHPROOF TUBING COMPANY

Phone: 800-654-6858 or 419-293-2111


Fax: 419-293-2609

Email: contact49@crushproof.com

Location: 100 North Street McComb, Ohio 45858

crushproof.com





CRUSHPROOF® TUBING SPECIALTY HOSES

It is our mission at Crushproof® to provide a complete line of exhaust hose solutions for every situation, whether out-the-door, under-floor, or overhead and for every vehicle on the road. So in addition to our original rubber hoses and lightweight overhead hoses we also offer some specialty products that round out our line. If you have an application that seems to require something you can't find here or elsewhere in our line, please contact your distributor or us directly. We are always happy to develop new products and solutions.

DYNO HOSE

Crushproof® Dyno hose is 4" x 11' long and is designed for use with dynamometers and in high performance applications where a crush-proof hose is desired. It will withstand exhaust

temperatures of up to 700°F when used with a fan assisted system. There are two special adapters designed out of the same material; the F475DYNO and F350DYNO. Both adapters come with a hole in them for sensors or probes to be inserted during dyno testing. Also works well in many other applications.

F350DYNO F475DYNO

ACT400DYNO 4" ID X 11' LENGTH **ROUND 3.5" ADAPTER** OVAL 3" X 6" ADAPTER



ACT400DYNO

SUPERFLEX HOSE

Crushproof® SuperFlex hose has an accordian-like design that prevents kinking on tight bends and is great for overhead applications. Our standard adapters will not fit this hose well due to the tight convolution spacing.

40-20SF 50-20SF 4" ID X 12' LENGTH 5" ID X 8' LENGH



SUPERFLEX

YA4475D

Crushproof® developed the Y4475D as an oversized adapter designed to fit twin tailpipe assemblies that are too large for a traditional adapter. This includes most 2008 and newer Ford® diesel models. It is NOT approved for regeneration cycles. We do have hoses for that purpose in our high-temp fabric and wire line.

40-20 50-20

4" ID X 20' LENGTH 5" ID X 20' LENGTH



YA4475D

CRUSHPROOF TUBING COMPANY

Phone: 800-654-6858 or 419-293-2111


Fax: 419-293-2609

Email: contact49@crushproof.com

Location: 100 North Street McComb, Ohio 45858

crushproof.com





EXHAUST HOSE ADAPTERS

Adapters provide the right size and shape to make sure that your exhaust system is capturing all the fumes properly and improves hose life by ensuring better heat distribution. All adapters require a loose fit over the pipe, and a minimum of 1/2" gap of clearance is required for proper performance. A hook and chain is the standard connection method and the optional suction cup (shown right) works for flush-mounted setups and fits most adapters. Just add "SC" at the end of the adapter number.





F700

7" round with snaps to make it smaller. Fits 3" and 4" hose. This is a must-have item for every garage.



F1550

Our largest oval adapter is 3" x 15.5" wide. Works with pipes 2.5" x 15" or smaller. Fits 3" and 4" hose.



F675

 $3" \times 11"$ oval adapter for extra wide setups. Will work with pipes 2.5" \times 10.5" or smaller. Fits 3" and 4" hose



F575

Oval adapter for wide or twin pipes. Roughly $3" \times 8"$ wide. Will work for pipes $2.5" \times 7.5"$ or smaller. Fits 3" and 4" hose.



Wire Hose Adapter

Adapt a fabric and wire hose into a Crushproof^o one! Tapered end clamps to your hose so you can use our adapters and fittings.



F475

Oval adapter for wide or twin pipes. Roughly 3" x 6" wide. Will work for pipes 2.5" x 5.5" or smaller. Fits 3" and 4" hose.



F450 / F400 / F350 / F300 / F250

Round adapters work with straight pipes that are at least 1/2" smaller in diameter than the adapter opening Part numbers designate true ID, so F450 is 4.5" while F300 is 3.0". Hose fit guide: FLT200: F250. FLT250: F250, F300. FLT300: F250, F300, F350. FLT400: F350, F400, F450



RA300 & RA250

5" bell adapter with snaps for an adjustable fit on a wide variety of pipes. RA300 fits 2" & 3" hose. RA250 fits 3.5" and 2.5" hose.

G CRUSHPROOF TUBING COMPANY

Phone: 800-654-6858 or 419-293-2111

Fax: 419-293-2609


Email: contact49@crushproof.com

Location: 100 North Street McComb, Ohio 45858

crushproof.com

OR





DIESEL STACK ADAPTERS

Adapters provide the right size and shape to make sure that your exhaust system is capturing all the fumes properly and improves hose life by ensuring better heat distribution. All adapters require a loose fit over the pipe, and a minimum of 1/2" gap of clearance is required for proper performance. The DSR600, DSR600-6, DSR8600, and DSR9600 all have a rod that allows them to sit safely on top of a stack for proper air flow. All diesel exhaust removal systems should include a fan to ensure safe operation.







F800

8" round for stacks up to 7.5" O.D. 6" round for stacks up to 5.5" O.D. and fits on our 4" hoses. Also popular for larger ground-based applictions like buses.

DSR600

and fits on our 4" and 5" hoses.

DSR600-6

6" round for stacks up to 5.5" O.D. and fits on our 6" hoses.



DSR8600

8" round for stacks up to 7.5" O.D. and fits on our 5" and 6" hoses

DSR9600

9" round for stacks up to 8.5" O.D. and fits on our 5" and 6" hoses.

DSR1200-6

12" round adapter with silicone base that threads on our 6" hoses. Designed for the largest applications up to 11" round.

G CRUSHPROOF TUBING COMPANY

Phone: 800-654-6858 or 419-293-2111


Fax: 419-293-2609

Email: contact49@crushproof.com

Location: 100 North Street McComb, Ohio 45858

crushproof.com





CRUSHPROOF® TUBING WIRE HOSE ADAPTERS (WHA)

Do you already have a complete shop outfitted with wire reinforced hose? Are you having trouble finding the proper tailpipe adapters or "Y" kits to fit your existing hose?

The Crushproof Wire Hose Adapter (WHA) series will solve all your issues. Each WHA adapter has two feet of crushproof hose with a slightly tapered cuff that will clamp onto your existing hose. This will allow you to implement the entire Crushproof line of garage exhaust hose accessories.

- Oval tailpipe adapters up to 15.5" wide.
- Patented suction cup adapters for flush mount tail pipes.
- Dual exhaust "Y" kits for the 3" and 4" size.
- Diesel stack adapters up to 12" ID.

The possibilities are endless. It is time you take advantage of the broadest line of garage exhaust hose accessories in the industry!





WIRE HOSE ADAPTERS

WHA-3: 3" ID WIRE HOSE ADAPTER & CLAMP

WHA-4: 4" ID WIRE HOSE ADAPTER & CLAMP

WHA-5: 5" ID WIRE HOSE ADAPTER & CLAMP

WHA-6: 6" ID WIRE HOSE ADAPTER & CLAMP



WHA-4 with DSR600

G CRUSHPROOF TUBING COMPANY

Phone: 800-654-6858 or 419-293-2111

Fax: 419-293-2609


Email: contact49@crushproof.com

Location: 100 North Street McComb, Ohio 45858

crushproof.com

OF





CRUSHPROOF® TUBING Y-KITS & DEALERSHIP KITS

Crushproof® supports today's ever changing and wide variety of tailpipe configurations better than anyone. Our full suite of adapters and Y setups allows you to service vehicles with wide pipes, dual exhaust, and everything in-between. Below you will find our standard Y and dealship kits that offer a discount off the component prices, but you can always create your own by getting a Y adapter and cutting an extra hose in half.

Y-ASSEMBLIES

Designed to convert a single exhaust hose into a dual kit for servicing many of today's most popular cars and trucks. These come at a savings versus buying everything separately. The table below shows the hose diameter (4' lengths) and what pair of adapters comes with it, along with the Y itself.



YA675 (left) & YA575 (right)

	YA250	YA300	YA400	YA575	YA3675	YA3675-SC
HOSE I.D.	2.5"	3"	4"	3"	3"	3"
Y FITTING	RY25	RY30	AY40	RY30	RY30	RY30
ADAPTERS	F250	F300	F350	F575	F675	F675-SC

DEALERSHIP & SERVICE KITS

Exhaust kit in a box with a savings over buying the parts separately. All kits include (1) six foot and (2) four foot lengths of hose, Y connector, splice connector, and (2) adapters.





	DSS25	DSS30	DSS40	DSS675-SC
HOSE I.D.	2.5"	3"	4"	3"
Y FITTING	RY25	RY30	AY40	RY30
SPLICE	SP25	SP30	SP40	SP30
ADAPTERS	F250	F300	F400	F675-SC

G CRUSHPROOF TUBING COMPANY

Phone: 800-654-6858 or 419-293-2111


Fax: 419-293-2609

Email: contact49@crushproof.com

Location: 100 North Street McComb, Ohio 45858

crushproof.com





EXHAUST HOSE FITTINGS

DOOR PORTS

Port diameter is greater than ID shown to fit hose OD. (EX: ADF40 requires a 5.5" hole.)

DF25 2.5" ID HOSE (rubber)
ADF30 3" ID HOSE (aluminum)
ADF40 4" ID HOSE (aluminum)

Y CONNECTORS

For use with dual exhaust vehicles.

RY20 2" ID HOSE (rubber)

RY25 2.5" ID HOSE (rubber)

RY30 3" ID HOSE (rubber)

AY40 4" ID HOSE (aluminum)

SPLICE CONNECTORS

Rubber splices are crush-proof.
AC30 (3") SP25 (2.5")
AC40 (4") SP30 (3")
AC50 (5") SP40 (4")

AC60 (6")

ALUMINUM ELBOWS

Eyelet allows for use with rope when splicing two lengths in overhead pulley systems.

AEL25 (2.5") AEL50 (5") AEL30 (3") AEL60 (6")

AEL40 (4")

OVERHEAD CONNECTORS

Connects Crushproof® hoses to a "T" in an overhead duct system.

OC30 3" ID HOSE/DUCT OC40 4" ID HOSE/DUCT OC50 5" ID HOSE/DUCT

OC50-D 5" VERSION W/ DAMPER



DOOR PORT



Y-CONNECTOR



SPLICE



ELBOW



OVERHEAD

G CRUSHPROOF TUBING COMPANY

Phone: 800-654-6858 or 419-293-2111

Fax: 419-293-2609

Email: contact49@crushproof.com

Location: 100 North Street McComb, Ohio 45858

crushproof.com



^{*}Designed for 1" thick doors.

^{*}Used for vehicles with dual exhaust. "Y" kits are available as well.

^{*}AC is the aluminum version and SP the rubber version.